# **Wealth Discovery**

**Transforming Knowledge into Wealth** 

**COMPLETE WEALTH MANAGEMENT SOLUTIONS!** 

# Wealth Discovery Portfolios

# **Portfolio Investment Objective**

These portfolios are developed with the primary investment objective of generating long term capital appreciation for the investors. The portfolios have equity as the only asset class, covering small, mid and large cap companies traded in the Indian equity markets. From time to time, the portfolio manager will be open to adding other assets classes or companies which do not fit into our market cap definition but offer very good risk reward opportunities.

For Small Cap and Mid Cap companies the ideal period for investment is considered as **minimum of three years** to get the benefit of capital appreciation. For large cap companies minimum **one year of investment time** is considered ideal to get the benefit of price momentum in the equity. During the investment period the Portfolio Manager would exit from any stock if the underlying fundamental of the particular company has changed dramatically or the growth opportunities have shrunk significantly.

# **Portfolio Construction Approach:**

Our approach is driven entirely by our strategy of constructing **bottom-up portfolios**, by selecting companies demonstrating strong fundamentals and management quality, medium-term to long-term growth prospects and available at reasonable valuations. Our portfolio construction methodology does not adhere to the **top-down approach** where we give a specific weightage to a particular economic sector for our allocations.

We believe in the Investment Philosophy

"Buy Right! Sit Tight!"

A good business needs to be given time to grow and hence investors need to be patient to realize the full potential

# **Investment Philosophy – Stock Selection Basis**

# **Strong Earning Visibility**

- Clear earning predictability for next 3-5 years
- Ease in understanding business
- Impact of technology, obsolesce of technology

# **Financial Strengths**

- Growth in revenue
- Sustainable ROE/ROCE
- Healthy Cash Flow
- Financial comparison with peer companies

# **Opportunity Size**

- How big the sector can grow (3x, 4x...)
- Is there a saturation in the Industry

# **Leadership Position**

- Market Share, Fragmented Industry
- Bargaining power of the Industry
- Consistent leadership

### Moat around the business

- Differentiated business Model
- Sustainable competitive advantage
- High barriers to entry

# **Strong Management Credentials**

- Professional management
- Track record of past decisions
- Comments v/s deliverable
- Management succession plans

# **Corporate Governance**

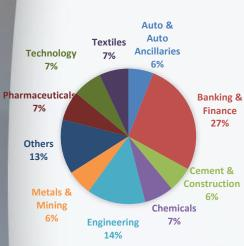
- Management background
- Accounting policies
- Corporate policies
- Business with Related Parties

# **Business should not be**

- Subsidy driven
- Non self sustaining
- Govt. interference in profit making

# **Model Portfolio – Conservative**

### **SECTOR ALLOCATION**

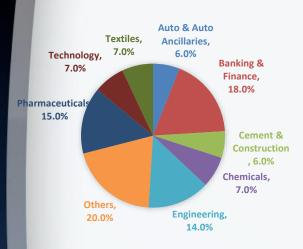


Portfolio Composition - Conservative	
Small Cap	0.0%
Mid Cap	50.0%
Large Cap	50.0%
TOTAL	100.0%

Sector Industry	Company	Reco Price	Wt. (%)
Auto & Auto Ancillaries			6.0%
Auto - 2 & 3 Wheelers	TVS Motor	233	6.0%
Banking & Finance			27.0%
Finance - Leasing & Hi	re P Cholamandalam Investment and Finance	e 619	5.0%
Banks	DCB Bank	129	6.0%
Banks	ICICI Bank	267	8.0%
Banks	State Bank Of India	230	8.0%
Cement & Construction	Cement & Construction		
Ceramics & Granite	Kajaria Ceramics	703	6.0%
Chemicals			7.0%
Specialty Chemicals	Vinati Organics	469	7.0%
Engineering			14.0%
Engines	Cummins India	1108	8.0%
Electric Equipment	Havells India	259	6.0%
Metals & Mining			6.0%
Mining & Minerals	Coal India	334	6.0%
Others			13.0%
Plastic Products	Supreme Industries	586	5.0%
Transport & Logistics	Container Corporation Of India	1483	8.0%
Pharmaceuticals			7.0%
Pharmaceuticals	Granules India	117	7.0%
Technology			7.0%
Computers - Software	Vakrangee	110	7.0%
Textiles			7.0%
Textiles - Spinning - Co	otton Indo Count Industries	915	7.0%
Total			100.0%

# **Model Portfolio – Moderate**

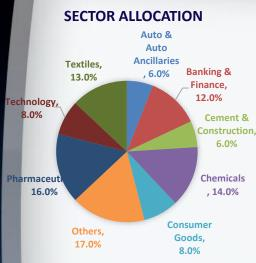
### **SECOR ALLOCATION**



Portfolio Composition – Moderate	
Small Cap	20.0%
Mid Cap	50.0%
Large Cap	30.0%
TOTAL	100.0%

Sector Industry	Company	Reco Price	Wt. (%)
Auto & Auto Ancillaries			6.0%
Auto - 2 & 3 Wheelers	Atul Auto	396	6.0%
Banking & Finance			18.0%
Finance - Leasing & Hire P	Cholamandalam Investment and Finance	619	4.0%
Banks	DCB Bank	129	6.0%
Banks	ICICI Bank	267	8.0%
Cement & Construction			6.0%
Ceramics & Granite	Kajaria Ceramics	703	6.0%
Chemicals			7.0%
Specialty Chemicals	Vinati Organics	469	7.0%
Engineering			14.0%
Engines	Cummins India	1108	8.0%
Electric Equipment	Havells India	259	6.0%
Others			20.0%
Forest Products	Century Plyboards	159	6.0%
Transport & Logistics	Container Corporation Of India	1483	8.0%
Auto Tyres & Rubber	Indag Rubber	172	0.070
Pharmaceuticals			15.0%
Pharmaceuticals	Granules India	117	
	Aarti Drugs	552	
Technology			7.0%
Computers - Software	Vakrangee	110	
Textiles			7.0%
Textiles - Spinning - Cotton	Indo Count Industries	915	7.0%
Total			100.0%

# **Model Portfolio – Aggressive**



Portfolio Composition –	
Aggressive	·
Small Cap	30.0%
Mid Cap	70.0%
Large Cap	0.0%
TOTAL	100.0%

	Sector Industry		Company	Reco Price	Wt. (%)
	Auto & Auto Ancillaries				6.0%
١,	Auto - 2 & 3 Wheelers	Atul Auto	)	396	6.0%
	Banking & Finance				12.0%
	Finance - Leasing & F	lire P Cholama	ndalam Investment and Finance	619	6.0%
	Banks	DCB Bar	nk	129	6.0%
	Cement & Construction				6.0%
	Ceramics & Granite	Kajaria C	Ceramics	703	6.0%
	Chemicals				14.0%
	Specialty Chemicals	Vinati Or	ganics	469	8.0%
	Commodity Chemicals	s Aarti Ind		414	6.0%
	Consumer Goods				8.0%
	Cons Non-Durable-Fo	otwear Relaxo F	ootwear	536	8.0%
	Others				17.0%
	Forest Products	,	Plyboards	159	6.0%
	Education	MT Educ	are	123	5.0%
	Auto Tyres & Rubber	Indag Ru	ıbber	172	6.0%
Pharmaceuticals					16.0%
	Pharmaceuticals	Granules		117	8.0%
		Aarti Dru	gs	552	8.0%
Technology					8.0%
	Computers - Software	Vakrang	ee	110	8.0%
	Textiles				13.0%
	Textiles - Spinning - C	Cotton Indo Cou	ınt Industries	915	8.0%
	Textiles-Plastics	Mayur U	niquoters	419	5.0%
	Total				100.0%

# **Disclaimer**

Wealth Discovery Securities Pvt. Ltd. (hereinafter referred to as "Wealth Discovery") is a registered Member of National Stock Exchange of India Limited and Bombay Stock Exchange Limited. Wealth Discovery or its associates has not been debarred/ suspended by SEBI or any other regulatory authority for accessing /dealing in securities Market and no material disciplinary action has been taken by SEBI/other regulatory authorities impacting Wealth Discovery's Equity Research Analysis. Wealth Discovery or its associates/analyst including its relatives do not hold any actual/beneficial ownership of more than 1% in the company/ies covered by Analyst (hereinafter referred to as "Subject Company/ies"). Wealth Discovery or its associates/analyst including its relatives may hold financial interest in the company/ies covered by Analyst (hereinafter referred to as "Subject Company/ies"). Wealth Discovery or its associates/analysts or his/her relative does not receive any compensation or other benefits from the subject company/ies mentioned in this research report (hereinafter referred to as "Report") or from a third party in connection with preparation of the report. Accordingly, Wealth Discovery or its associates/analyst or his/her relative does not have any other material conflict of interest at the time of publication of the Report.

Research analyst/s engaged in preparation of the Report, has not received any compensation / managed or co-managed public offering of securities of the subject company/ies/ has not received compensation for investment banking or merchant banking or brokerage services from the subject company/ies/ has not received compensation for products or services other than investment banking or merchant banking or brokerage services from the subject company/ies/ has not received compensation or other benefits from the subject company/ies or third party in connection with the Report of the subject company/ies during the past twelve months / has not served as an officer, director or employee of subject Company/ies and is not engaged in market making activity of the subject Company/ies.

Wealth Discovery or its associates are engaged in various financial services business, thus, it might have, received any compensation / managed or co-managed public offering of securities of the subject company/ies/ received compensation for investment banking or merchant banking or brokerage services from the subject company/ies/ received compensation for products or services other than investment banking or merchant banking or brokerage services from the subject company/ies/ received compensation or other benefits from the subject company/iesor third party in connection with the Report of subject company/ies during the past twelve months engaged in market making activity for the subject company/ies.

In the preparation of the material contained in the Report, Wealth Discovery has used information that is publicly available, as also data developed in-house. Some of the material used in the document may have been obtained from members/persons other than Wealth Discovery and which may have been made available to Wealth Discovery. Information gathered & material used in the Report is believed to be from reliable sources. Wealth Discovery has not independently verified all the information and opinions given in this material/document/Report.

Accordingly, no representation or warranty, express or implied, is made as to the accuracy, authenticity, completeness or fairness of the information and opinions contained in this material/document/Report. For data reference to any third party in this material no such party will assume any liability for the same.

Investments in securities and commodities are subject to market and other risks and there is no assurance or guarantee that the objectives of any of the Investments/Schemes/product would be achieved. Past performances are only indicative and returns are not assured and guaranteed by Wealth Discovery group companies. The price, value of and income from any of the securities or financial instruments mentioned in this report can fall as well as rise. The value of securities and financial instruments is subject to exchange rate fluctuation that may have a positive or adverse effect on the price or income of such securities or financial instruments.

The recipient alone shall be fully responsible, and/or liable for any decision taken on the basis of this material/document/Report. Wealth Discovery does not in any way through this material solicit or offer for purchase or sale of any financial services, commodities, products dealt in this material/document/Report. Wealth Discovery/its affiliates/associates/directors shall not be in any way responsible for any loss or damage of any nature, including but not limited to direct, indirect, punitive, special, exemplary, and consequential, as also any loss of profit that may arise to any person/entity from or in connection with the use of information contained in this material/document/Report. All recipients of this material/document/Report before dealing and/or transacting in any of the products advised, opined or referred to in this material shall make their own investigation, seek appropriate professional advice and make their own independent decision. Noting contained in this material/document/Report should be construed as investment or financial advice. Clients are advised to assess their risk profile/ appetite before acting on any information contained in this material/document/Report. Investors should also refer to risk tag and compare it with is own risk appetite before taking any investment decision.

Information/ opinion conveyed through this material/document/Report are strictly meant for the Clients of Wealth Discovery group of Companies of the respective segments. This information is not intended for distribution to, or use by, any person or entity in any jurisdiction or country where such distribution or use would be contrary to law or regulation or which would subject Wealth Discovery or its affiliates to any registration requirement within such jurisdiction or country. This information does not constitute an offer to sell or a solicitation of an offer to buy any financial products to any person in any jurisdiction where it is unlawful to make such an offer or solicitation. No part of this material may be duplicated in whole or in part in any form and / or redistributed without the prior written consent of Wealth Discovery. This material/document/Report is being supplied to you solely for your information, and its contents, information or data may not be reproduced, redistributed or passed on directly or indirectly.

# Wealth Discovery Transforming Knowledge into Wealth.



Understanding financial needs.

Optimising returns...

### **Head Office:**

1206, 12th Floor, Kailash Building K.G. Marg, Connaught Place New Delhi-110001

## Telephone:

91 +11-43444-666; 91 +11-43444-623

### Email:

info@wealthdiscovery.in

### Website:

http://www.wealthdiscovery.in/